MIRAMAR®

LIFE IS ALL ABOUT BALANCE, AND THE MIRAMAR STRIKES THE PERFECT COMBINATION OF LUXURY, FUNCTIONALITY AND STYLE.





MIRAMAR[®]

Radiating luxury and style the Miramar® raises the bar on your expectations.



EXTERIOR OPTIONS



COASTAL CRANBERRY THOS



OCEAN FRONT THE



CRYSTAL SPRINGS FULL-BODY PAINT



LACQUER RED FULL-BODY PAINT



SUN FULL-BODY PAINT



TRITON* V10 ENGINE

The 6.8L V10 engine has a proven track record of durability and low-hassle maintenance. Extremely smooth running with a commanding 362-horsepower and 457 lb.-ft. of torque.

POWER 4-WHEEL DISC ANTI-LOCK BRAKES

Maintains brake balance in heavy use and varying road conditions. Reduces wheel lock up and helps maintain superior steering control.

TORQSHIFT[™] 6-SPEED AUTOMATIC TRANSMISSION

Provides crisp, firm and quick shifting without sacrificing driver comfort.

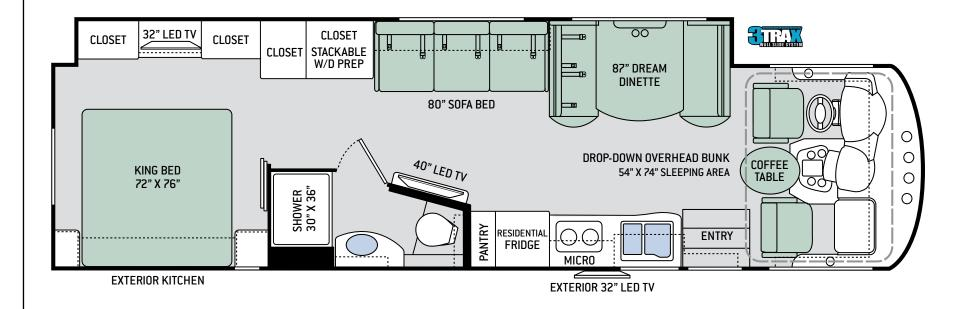
LIMITED WARRANTY

The Ford® Motorhome Chassis has a Limited Warranty for 3 years or 36,000 miles and a Powertrain Limited Warranty for 5 years or 60,000 miles, whichever comes first.





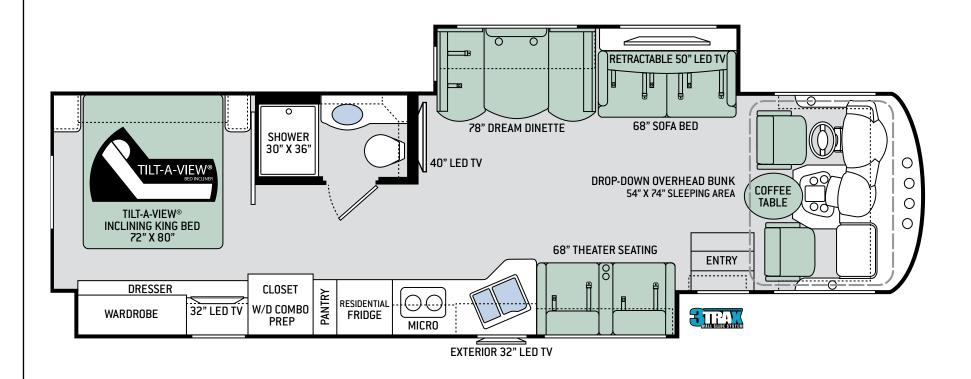




S P E C I F I C A T I O N S

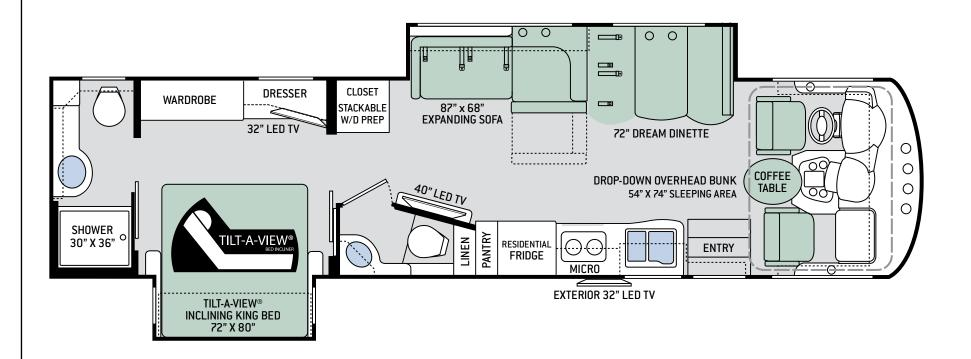
-	- 4	
- 4	71	
	-	_

	0 1.12	
CHASSIS	Ford	
GROSS VEHICLE (GVWR)	22,000	
GROSS COMBINED (GCWR)	26,000	
WHEEL BASE	242"	
EXTERIOR LENGTH (W/O LADDER)	36'	
EXTERIOR HEIGHT (W/AC)	12'-11"	
EXTERIOR WIDTH (W/O MIRRORS)	101"	
INTERIOR HEIGHT (LIVING AREA)	84"	
AWNING SIZE	20'	
FUEL (GAL)	80	
LPG (LBS)	105	
FRESH/WASTE/GRAY WATER (GAL)	100 / 40 / 43	
WATER HEATER (GAL)	Tankless	
FURNACE (BTUS)	35,000	
EXTERIOR STORAGE CAPACITY (CU. FT.)	145	
нітсн	8,000	



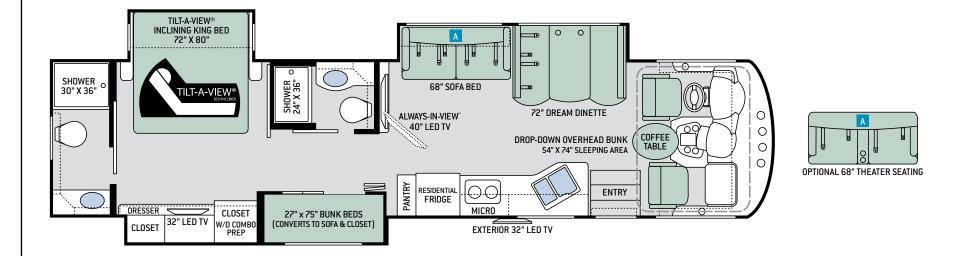
S P E C I F I C A T I O N S

	0012
CHASSIS	Ford
GROSS VEHICLE (GVWR)	22,000
GROSS COMBINED (GCWR)	26,000
WHEEL BASE	242"
EXTERIOR LENGTH (W/O LADDER)	37"
EXTERIOR HEIGHT (W/AC)	12'-11"
EXTERIOR WIDTH (W/O MIRRORS)	101"
INTERIOR HEIGHT (LIVING AREA)	84"
AWNING SIZE	20' & 3'-8"
FUEL (GAL)	80
LPG (LBS)	105
FRESH/WASTE/GRAY WATER (GAL)	100 / 40 / 40F-30R
WATER HEATER (GAL)	Tankless
FURNACE (BTUS)	35,000
EXTERIOR STORAGE CAPACITY (CU. FT.)	180
нітсн	8,000



S P E C I F I C A T I O N S

CHASSIS	Ford
GROSS VEHICLE (GVWR)	22,000
GROSS COMBINED (GCWR)	26,000
WHEEL BASE	242"
EXTERIOR LENGTH (W/O LADDER)	37"
EXTERIOR HEIGHT (W/AC)	12'-11"
EXTERIOR WIDTH (W/O MIRRORS)	101"
INTERIOR HEIGHT (LIVING AREA)	84"
AWNING SIZE	20'
FUEL (GAL)	80
LPG (LBS)	105
FRESH/WASTE/GRAY WATER (GAL)	100 / 40F-40R / 40F-40R
WATER HEATER (GAL)	Tankless
FURNACE (BTUS)	35,000
EXTERIOR STORAGE CAPACITY (CU. FT.)	190
нітсн	8,000



SPECIFICATIONS

37.1

CHASSIS	Ford
GROSS VEHICLE (GVWR)	24,000
GROSS COMBINED (GCWR)	30,000
WHEEL BASE	262"
EXTERIOR LENGTH (W/O LADDER)	38'-11"
EXTERIOR HEIGHT (W/AC)	12'-11"
EXTERIOR WIDTH (W/O MIRRORS)	101"
INTERIOR HEIGHT (LIVING AREA)	84"
AWNING SIZE	15'
FUEL (GAL)	80
LPG (LBS)	105
FRESH/WASTE/GRAY WATER (GAL)	100 / 40F-40R / 40F-40R
WATER HEATER (GAL)	Tankless

FURNACE (BTUS)

(CU. FT.)

нітсн

EXTERIOR STORAGE CAPACITY


INTERIOR OPTIONS




SKYBRIDGE



















SPECIAL FEATURES



10" Touchscreen Dash Radio with Bluetooth®



Multiplex Wiring Control System with 7" Touchscreen



Wifi Ranger® - Wifi Extender



Solar Charge Controller Solar Panel Ready



360° Siphon® Vent Cap for Tank Odor Prevention



100-gal Fresh Water Tank



Tankless Water Heater



Pet-Link™ Multi-Purpose Tie-Down



Power Drop-Down Hide-Away Overhead Bunk with Cotton Cloud™ Mattress & Bunk Ladder



8,000-lb. Trailer Hitch with 7-pin Round Connector



FEATURED HIGHLIGHTS

CONSTRUCTION & EXTERIOR

- » Ford® F-53 Chassis 6.8L Triton® V10 Engine, 320HP, 460 lb.-ft. Torque - TorqShift® 6-Speed Automatic with Overdrive Transmission
- » Premium One-Piece TPO Roof
- » One-Piece Fiberglass Front & Rear Caps
- » HD-MAX® Exterior with Partial Paint & Graphics Package
- » Automatic Leveling Jacks with Touchpad Controls
- » Power Patio Awning with Integrated LED Lighting
- » Power Entry Door Awning (35.2)
- » Slideout Room Topper Awning(s)
- » 3TRAX® Wall Slide System (34.2 & 35.2)
- » Basement Pass-Through Storage
- » Rotocast Storage Compartments
- » Side-Hinged Aluminum Compartment Doors
- » Pet-Link™ Multi-Purpose Tie-Down
- » Roof Ladder
- » Electric Entry Steps
- » Frameless Windows
- » 8,000-lb. Trailer Hitch with 7-pin Round Connector

CONSTRUCTION & EXTERIOR OPTIONS

- » Full-Body Paint with Gel Coated Sidewalls with Invisible Front Mask Paint Protection
- » Frameless Dual Pane Windows


AUTOMOTIVE & COCKPIT

- » 10" Touchscreen AM/FM Dash Radio with Bluetooth®
- » Back-Up Monitor
- » Heated/Remote Exterior Mirrors with Integrated Side View Cameras
- » Cruise Control
- » Tilt Steering Wheel
- » Dash Fans
- » Cab Light
- » Reclining/Swivel Leatherette Captain's Chairs with Stow-Away Coffee Table
- » Power Adjustable Driver's Seat
- » Emergency Engine Start Switch
- » Power Roller Shade on Windshield
- » Manual Roller Shades on Side Windows
- » 22.5" Tires with Aluminum Wheels
- » Valve Stem Extenders on Rear Wheels

- » Dash Workstation with 110-volt & 12-volt Outlets
- » Power Drop-Down Hide-Away Overhead Bunk with Cotton Cloud™ Mattress & Bunk Ladder

INTERIOR

- » Rubber Tread Entry Steps with Lighted Step Well
- » Residential Vinyl Flooring
- » 84" Interior Ceiling Height
- » Soft Vinyl Ceiling
- » LED Lighting
- » Ceiling Ducted Air Conditioning System
- » High-Gloss Glazed Cabinetry with Solid Wood Raised Panel Cabinet Doors & Nickel Finish Hardware
- » Full Extension Metal Ball-Bearing Metal Drawer Guides
- » Leatherette Dream Dinette® Booth with Cup Holders
- » Decorative Light Over the Dream Dinette® Booth (34.2, 35.3 & 37.1)
- » Leatherette Inclining Theater Seating with Incliners & Footrests (35.2)
- » Leatherette Sofa Bed (34.2, 35.2 & 37.1)
- » Leatherette Expanding Sofa Bed (35.3)
- » Lambrequin Window Treatments
- » Window Privacy Roller Shades



INTERIOR OPTIONS

- » Leatherette Inclining Theater Seating with Footrests (37.1)
- » Electric Fireplace w/Remote Control (34.2, 35.3 & 37.1)

KITCHEN

- » 11 cu. ft. Residential Refrigerator with Ice Maker
- » 2-Burner Electric Induction Cooktop
- » 30" Over-the-Range Convection Microwave Oven
- » Solid Surface Sink Covers & Kitchen Countertops
- » Stainless Steel Double Bowl Sink & Single Handle Faucet with Pull Down Sprayer
- » Pantry
- » 12-volt Attic Fan with Cover

BEDROOM & BATHROOM


- » Denver Mattress® King Size Bed (34.2)
- » Denver Mattress[®] King Size Bed with Tilt-A-View[™] Inclining Bed Mechanism (35.2, 35.3 & 37.1)
- » Bedroom Charging Station and Dedicated CPAP Machine Outlet
- » Designer Headboard, Bedspread & Pillow Shams
- » Bunk Beds Converts to Sofa or Closet (37.1)
- » Foot Flush Porcelain Toilet
- » Power Vent with Cover in Bathroom

- » Stainless Steel Bathroom Sink
- » Skylight in Shower
- » Shower with Glass Door
- » Entertainment
- » Retractable 50" TV in Living Area (35.2)
- » 40" TV in Living Area (34.2, 35.2, & 35.3)
- » 40" TV on Always-in-View[™] TV Slide System with Side-Hinging Feature (37.1)
- » Blu-Ray Player in Living Area
- » 32" TV in Bedroom
- » 15.5" & 24" TVs & DVD Player in Bunk Beds (37.1)
- » Power Charging Center for Electronics
- » Cable TV Ready
- » Digital TV Antenna
- » HDMI Video Distribution
- » Exterior 40" TV on Manual Swivel with Bluetooth® Soundbar
- » Exterior Kitchen Refrigerator & Sink (34.2)
- » Wifi Ranger® Wifi Extender

ELECTRICAL & PLUMBING

- » Onan® RV QG 5500 Gas Generator
- » 50-amp Shoreline Power Cord
- » Automatic Generator Start
- » 1800-watt Inverter
- » Dual Auxiliary House Batteries with Battery Tray that Holds up to Four (4) Batteries
- » Multiplex Wiring Control System with 7" Touchscreen
- » Solar Charge Controller Solar Panel Ready
- » Battery Disconnect Switch
- » Dual 13,500 BTU Roof Air Conditioners
- » Exterior LP Connection
- » Tankless Water Heater
- » Water Heater Bypass System
- » Enclosed & Heated Holding Tanks
- » Black Tank Flush System
- » Stackable Washer/Dryer Prep (34.2, 35.2 & 35.3)
- » Washer/Dryer Combo Prep (37.1)
- » Outside Shower
- » 360° Siphon RV Holding Tank Vent Cap

For a complete listing of available features visit: thormotorcoach.com/miramar.





IMPORTANT-PLEASE READ: This brochure reflects product design, fabrication, material, components and specifications at the date of printing, which date is disclosed below. Please visit us online at ThorMotorCoach.com or consult with your selling dealership for the latest in standards, options, specification and technical information. Photographs in the brochure may depict optional equipment or may only be available in certain floor plans. Components, appliances and the chassis may have been manufactured in a calendar year before the vehicle's designated model year. All capacities are approximate. The actual length of the vehicle may differ from that indicated in the brochure due to variances in the manufacturing processes and/or installed components. All dry weights are based on standard model features and do not include optional features or equipment. Component part and appliance manufacturers issue limited warranties covering portions of the vehicle not covered under the limited warranty we issue. Copyright Thor Motor Coach, Inc. © MY 08/20/18









